Mounting Option

178-In-Line Card Guides

0.343[8.71]

Card Slot Accepts .054 (1.37) to .070 (1.78)

Thick P.C. Board

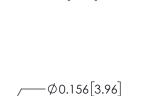
Contact Detail

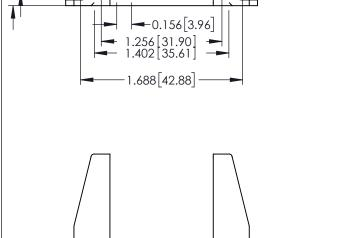
500-Wire Hole .087x.015(2.21x0.38) - Tail LG.=.282(7.16) .156 [3.96] Contact Spacing with Single Centreline Row

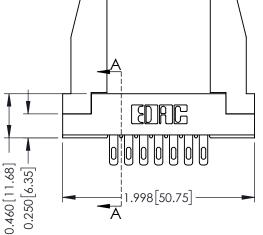
THIS IS A C.A.D. GENERATED DRAWING DO NOT MAKE MANUAL REVISIONS TO MA

ISSUE

ORIGINAL

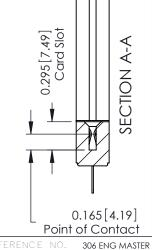






See Accompanying Pages for:

- Mounting Options
- Features and Specifications



J.LEE

306 Assembly

NTS

DATE: SEPT. 14/09

SHEET 1 OF 2

306 / 316 / 356 Card Edge Connector

Part Number: 306-007-500-178

EDAC INC
TORONTO, ONTARIO
CANADA

YOUR CONNECTION TO QUALITY & SERVICE WITHOUT WRITE OR SEMBLES OF APPARATUS

AC

DR

THESE DRAWINGS AND SPECIFICATIONS ARE THE PROPERTY OF EDAC INC. AND SHALL NOT BE REPORDUCED, OR COPIED OR USED AS THE BASIS FOR THE MANUFACTURE OR SALE OF APPARATUS

