Mounting Option

178-In-Line Card Guides

Contact Detail

520-P.C. Tail .046x.015(1.17x0.38) - Tail LG.=.213(5.41) .156 [3.96] Contact Spacing with Single Centreline Row THIS IS A C.A.D. GENERATED DRAWING

RA

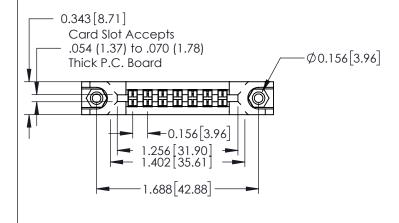
NTS

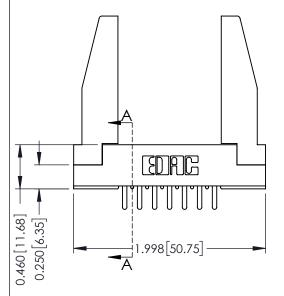
306 Assembly

SHEET 1 OF 2

1220F MOMBER


ORIGINAL





See Accompanying Pages for:

- Mounting Options
- Features and Specifications



1 411 110111001: 000 007 020 170	
EDAC INC TORONTO, ONTARIO CANADA UR CONNECTION TO QUALITY & SERVICE	THESE DRAWINGS AND SPECI ARE THE PROPERTY OF EDAC SHALL NOT BE REPRODUCED OR USED AS THE BASIS FOR MANUFACTURE OR SALE OF / WITHOUT WRITTEN PERMISSION

