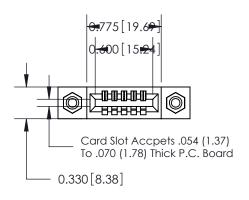
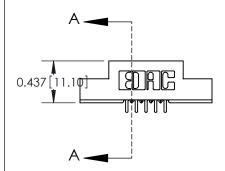
#### **Mounting Option**

08-#4-40 Unified Threaded Inserts

#### **Contact Detail**

524-P.C. Tail .025x.013(0.64x0.33) - Tail LG.=.100(2.54) .100 [2.54] Contact Spacing x .140 [3.56] Row Spacing

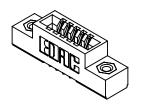


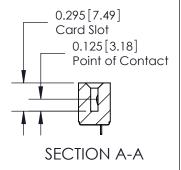


# **See Accompanying Pages for:**

- **Contact Bend Details**
- **Mounting Options**
- **Features and Specifications**







| 341/391 Series Card Edge Connector |
|------------------------------------|
| Part Number: 341-005-524-108       |



|   | CHECKED:       | DATE: |        |
|---|----------------|-------|--------|
|   | SCALE: NTS     | SHEET | 1 OF 3 |
| D | DRAWING NUMBER |       | ISSUE  |
|   | 341 Assembly   |       | 1      |

J.LEE

341 ENG MASTER DATE: SEPT. 03/09

DRIGINAL

1

#### **Bend Detail**







## **Mounting Options**



| 341/391 Series Card Edge Connector Bend Detail and Mounting Options |   | ACAD REFERENCE NO. 341 ENG MASTER |                          |        |  |
|---|---|-----------------------------------|--------------------------|--------|--|
|   |   | DRAWN: J.LEE                      | DATE: <b>SEPT. 03/09</b> |        |  |
| bend beidii dha Moorning Ophons                                     | CHECKED:  | DATE:                             |                          |        |  |
|   | THESE DRAWINGS AND SPECIFICATIONS ARE THE PROPERTY OF EDAC INCAND                               | SCALE: NTS                        | SHEET 2                  | 2 OF 3 |  |
| TORONTO, ONTARIO  | SHALL NOT BE REPRODUCED,OR COPIED OR USED AS THE BASIS FOR THE MANUFACTURE OR SALE OF APPARATUS | DRAWING NUMBER                    | •                        | ISSUE  |  |
| YOUR CONNECTION TO QUALITY & SERVICE                                |   | 341 Assembly                      |                          | 1      |  |

ISSUE NUM

ORIGINAL

## **Features**

- UL Recognized
- .100 (2.54) Contact Spacing x .140 (3.56) Row Spacing
- Accepts .062 (1.57) Nominal Thickness P.C. Board
- Low Profile Insulator Body .437 (12.01)
- Contact Termination Options include P.C. Tail, Wire Hole, and Extender Board Bends
- Single or Dual Row Configurations
- Variety of Mounting Options
- Accepts Between Contact and In-Contact Polarizing Keys

## **Specifications**

- Insulator Material: Thermoplastic Polyester, UL 94V-0
- Contact Material: Copper, Nickel, Tin Alloy CA-725
- Contact Plating: Gold on the Mating Area, Tin on the Contact Tails, Nickel Underplate
- Current Rating: 3 Amperes Continuous
- Contact Resistance: 10 Milliohms Maximum
- Dielectric Withstanding Voltage: 1200 V AC rms at Sea Level Between Adjacent Contacts
- Insulation Resistance: 5000 Megohms Minimum
- Operating Temperature: -65 to +105 Degrees C
- Insertion Force: 16 oz (4.45 N) Maximum per Contact Pair when Tested with a .070 (1.78) Thick Gauge
- Withdrawal Force: 1 oz (0.28 N) Minimum per Contact Pair when Tested with a .054 (1.37) Thick Gauge

|                             | 341/391 Series Card Edge Connector |  | ACAD REFERENCE NO. 341 ENG MASTER |           |             |         |        |
|-----------------------------|------------------------------------|--|-----------------------------------|-----------|-------------|---------|--------|
| Features and Specifications |                                    | DRAWN:   | J.LEE                             | DATE: SEF | T. 03/09    |         |        |
|                             | reatures and specifications        |  | CHECKED:                          |           | DATE:       |         |        |
|                             |                                    |  | THESE DRAWINGS AND SPECIFICATIONS | SCALE:    | NTS         | SHEET : | 3 OF 3 |
|                             |                                    | TORONTO, ONTARIO CANADA  R CONNECTION TO QUALITY & SERVICE  ARE THE PROPERTY OF EDAC INC. AND SHALL NOT BE REPRODUCED, OR COPIED OR USED AS THE BASIS FOR THE MANUFACTURE OR SALE OF APPARATUS WITHOUT WRITTEN PERMISSION. | DRAWING                           | NUMBER    |             | ISSUE   |        |
|                             | YOUR CONNECTION TO QU              |  | MANUFACTURE OR SALE OF APPARATUS  | 3         | 41 Assembly |         | 1      |