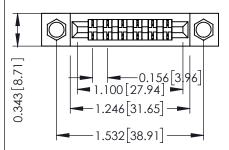
Mounting Option
.156 (3.96) Dia. Mounting Holes

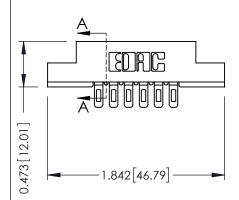
**Contact Detail** 

Wire Hole .089x.014(2.29x0.36) - Tail LG=.213(5.41) .156 [3.96] Contact Spacing x .200 [5.08] Row Spacing THIS IS A C.A.D. GENERATED DRAWING DO NOT MAKE MANUAL REVISIONS TO MAS

133UL NUMBER

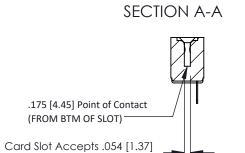
ORIGINAL





## **See Accompanying Pages for:**

- Contact Bend Details
- Mounting Options



307 ENG MASTER

DATE: AUG. 11/09

SHEET 1 OF 3

to .070 [1.78] Thick P.C. Board

307 / 357 Card Edge Connector Part Number: 357-006-501-104		ACAD REFERENCE NO	
		DRAWN:	J.LEE
		CHECKED:	
	THESE DRAWINGS AND SPECIFICATIONS ARE THE PROPERTY OF EDAC INC.,AND SHALL NOT BE REPRODUCED,OR COPIED OR USED AS THE BASIS FOR THE MANUFACTURE OR SALE OF APPARATUS WITHOUT WRITTEN PERMISSION.	SCALE:	NTS
		DRAWING	NUMBER
		3	07 Assembly



