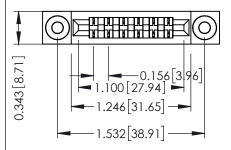
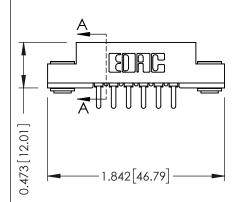
Mounting Option
.116 (2.95) I.D. Floating Eyelets

**Contact Detail** 

PC Tail .046x.014(1.17x0.36) - Tail LG=.213(5.41) .156 [3.96] Contact Spacing x .200 [5.08] Row Spacing THIS IS A C.A.D. GENERATED DRAWING DO NOT MAKE MANUAL REVISIONS TO MAS

ORIGINAL





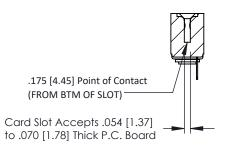
## **See Accompanying Pages for:**

- Contact Bend Details
- Mounting Options

## SECTION A-A

. 307 ENG MASTER
DATE: AUG. 11/09

SHEET 1 OF 3



307 / 357 Card Edge Connector Part Number: 357-006-521-103		ACAD REFERENCE NO.	
		DRAWN: J.LEE	
		CHECKED:	
CANADA	THESE DRAWINGS AND SPECIFICATIONS ARE THE PROPERTY OF EDAC INC.,AND SHALL NOT BE REPRODUCED,OR COPIED OR USED AS THE BASIS FOR THE MANUFACTURE OR SALE OF APPARATUS WITHOUT WRITTEN PERMISSION.	SCALE: NTS	
		DRAWING NUMBER	
		307 Assembly	,



