Contact Dimensions:
558-90 Degree Bend (Code 541 Contacts)
See Sheet 2 for Contact Code 555, 556, 558, 559, 560 Dimensions

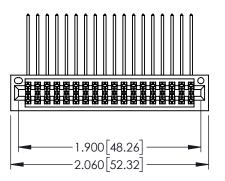


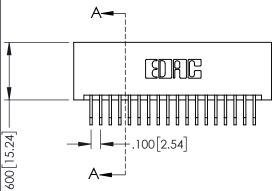
.330[8.38] CARD SLOT 160[4.06] POINT OF CONTACT

SECTION A-A

345-ENG-MASTER

DATE:MAY.16/2017





345/395 SERIES CARD EDGE CONNECTOR PART NUMBER: 395-036-558-201

YOUR CONNECTION TO QUALITY & SERVICE

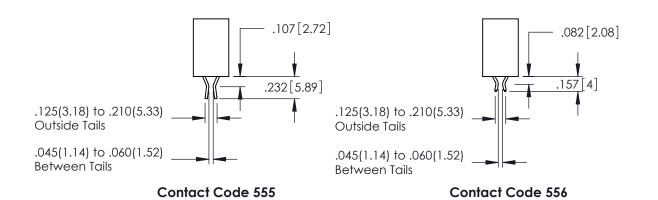
	OTTEORED.		D/IIL.	
	SCALE:	1:1	SHEET '	1 OF 2
D	DRAWING NU	ISSUE		
	345-E	1		

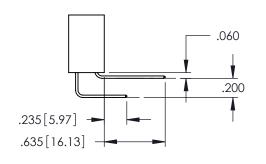
DRAWN: R.STA.MONICA

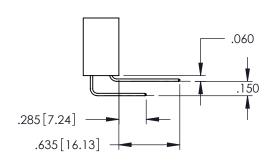
INSULATOR MATERIAL: THERMOPLASTIC PBT BLACK, UL 94V-0

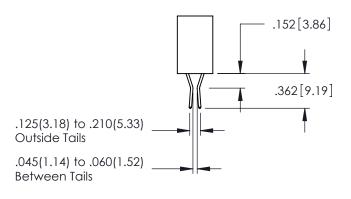
CONTACT MATERIAL; COPPER TIN ALLOY

CONTACT PLATING: GOLD ON THE MATING AREA, TIN PLATING ON THE CONTACT TAILS, NICKEL UNDERPLATE









Contact Code 558

Contact Code 559

Contact Code 560

INSULATOR MATERIAL: THERMOPLASTIC POLYESTER, UL 94V-0 DAP MATERIAL AVAILABLE UPON REQUEST

CONTACT MATERIAL; COPPER ALLOY CONTACT PLATING: GOLD ON THE MATING AREA, TIN PLATING ON THE CONTACT TAILS, NICKEL UNDERPLATE

345/395 SERIES CARD EDGE CONNECTOR CONTACT CODE 555,556,558,559,560 DIMENSIONS

YOUR CONNECTION TO QUALITY & SERVICE

	ACAD REFE	ERENCE NO	. 345-EN	G-MASTER
2	DRAWN: R.STA.MONICA		DATE:MAY.16/2017	
J	CHECKED:		DATE:	
D ED	SCALE:	1:1	SHEET	2 OF 2
	DRAWING NUMBER		ISSUE	

345-ENG-MASTER